



CARROT RIVER SCHOOL

July 2022

MONTHLY REPORT



<u>Photo #01 – Pre-Construction, East Side of Gym, Basketball Tarmac, Playgrounds</u>






Photo #02 - Pre-Construction, Existing School Entrance



Progress Report



Photo #03 - Pre-Construction, North Side of Gym, Field





Photo #04 – Pre-Construction, Existing West Trees to be Removed, Running Track





Photo #05 - Stripped Site






Photo #06 - Stripped Site






Photo #07 - Stripped Site







CARROT RIVER SCHOOL

August 2022

MONTHLY REPORT



Photo #01 – Piles along Grid Line 3






Photo #02 – Piles along Grid Line E looking from Grid Line 5 south





Photo #03 – Pile caps along Grid Line 2 looking from Grid Line E east






Photo #04 – Piles along Grid Line 2 at new main entrance to school






Photo #05 – West side of existing gym brick removed






Photo #06 - North east corner of existing gym brick removed with piles covered.

Photo #07 – Stripped Site







CARROT RIVER SCHOOL

September 2022

MONTHLY REPORT



Photo #01 - Elevator Pit





Photo #02 – Front Entrance looking south from Elevator





Photo #03 – Grade Beam along Grid Lines 8 & B looking south





Photo #04 – Piles along Grid Line 5 looking east






Photo #05 - Room 106 Masonry





Photo #06 - Room 106 Masonry







CARROT RIVER SCHOOL

October 2022

MONTHLY REPORT



Photo #01 – Clerestory Area






Photo #02 - Front Entrance





Photo #03 – Elevator Shaft






Photo #04 - Structural Steel southwest corner






Photo #05 - Room 106 Masonry





Photo #06 - Room 106 Masonry Steel






Photo #07 - Room 106 Masonry







CARROT RIVER SCHOOL

November 2022

MONTHLY REPORT



Photo #01 – General site view looking south





Photo #02 – Glulam installed





Photo #03 – Hoarding on Room 106 Masonry






Photo #04 – Rom 106 Masonry Acoustic Block






Photo #05 – Existing Gym Storage Demo






Photo #06 – Existing Gym Structural Scaffold







CARROT RIVER SCHOOL

December 2022

MONTHLY REPORT




Photo #1 – Gym bleachers being removed





Photo #2 – Gym looking north east






Photo #3 – Gym looking south west





Photo #4 - Gym west wall hoarding





Photo #5 – Existing gym storage room





Photo #6 - Existing gym storage





Photo #7 – PAA room looking north





Photo #8 - Room 106 east masonry wall hoarding





Photo #9 – Room 106 west wall with sound block





Photo #10 – North exterior





Photo #11 - North exterior







CARROT RIVER SCHOOL

January 2023

MONTHLY REPORT



Photo #1 - Room 106 Trusses and Roof Decking





Photo #2 - Roof Parapets over Administration offices





Photo #3 – Site looking at Grade 3 and Elementary Art Classrooms





Photo #4 – Hoarding on North West corner






Photo #5 - Stairwell 4 in North West Corner






Photo #6 – Phase 1 Undergrounds for Slab Prep






Photo #7 – Exterior Brick Veneer





Photo #8 – Clerestory Protection and Roof Deck







CARROT RIVER SCHOOL

May 2023

MONTHLY REPORT



Photo #1 – Exterior Brick on Phase 4





Photo #2 – Exterior EIFS Vapour Barrier





Photo #3 – Front Entrance





Photo #4 – Student Commons Bench Area





Photo #6 – Mechanical on Main Floor





Photo #7 - Second Floor Washroom Block Fill





Photo #8 – Second Floor Classroom Drywall





Photo #9 – Second Floor Classroom Exterior Wall Insulation







CARROT RIVER SCHOOL

June 2023

MONTHLY REPORT



Photo #1 – EIFS on Phase 3





Photo #2 -EIFS on Phase 3





Photo #3 – EIFS Vapour Barrier on Phase 4





Photo #4 - Mono Glass on Overhang Phase 1





Photo #5 - Elevator Installed





Photo #6 – Resource Center





Photo #7 – Second Floor Drywall and Insulation





Photo #8 - PAA Overhead Door





Photo #9 – Fire Sprinkler System





Photo #10 – Classroom Mudded Walls





Photo #11 - Student Commons Feature Stair







CARROT RIVER SCHOOL

September 2023

MONTHLY REPORT



Photo #1 - Landscaping





Photo #2 – Landscaping





Photo #3 - Bus Lane



Photo #4 - EIFS Wood Grain





Photo #5 - Student Commons



Photo #6 - First Floor Phase 4 Classroom Drywall





Photo #7 - Room 106



Photo #8 - Corridor 201.2 Flex Rooms Area





Photo #9 – Wood Doors



Photo #10 – Science Lab





Photo #11 - Mech Room







CARROT RIVER SCHOOL

October 2023

MONTHLY REPORT



Photo #1 - Site Works



Photo #2 - Dust Collector





Photo #3 - Student Commons




Photo #4 – Millwork with countertop Sink






Photo #5 - Second Floor Washroom Area




Photo #6 - Resource Center Millwork





Photo #7 - Resource Room TFL Panels



Photo #8 - Science Lab Millwork





Photo #9 - Main Floor Washroom




Photo #10 - Entrance by PAA







CARROT RIVER SCHOOL

December 2023

MONTHLY REPORT



Photo #1 – School Signage



Photo #2 – Meeting Room



Photo #3 – Reception Desk



Photo #4 – Main Floor Display Cases



Photo #5 – Home Economics Room



Photo #6 – First Floor Washroom Entrance



Photo #7 – Change Room




Photo #8 - Stairs




Photo #9 – Second Floor Washroom Entrance



Photo #10 – Second Floor Breakout Rooms




Photo #11 – Resource Centre